





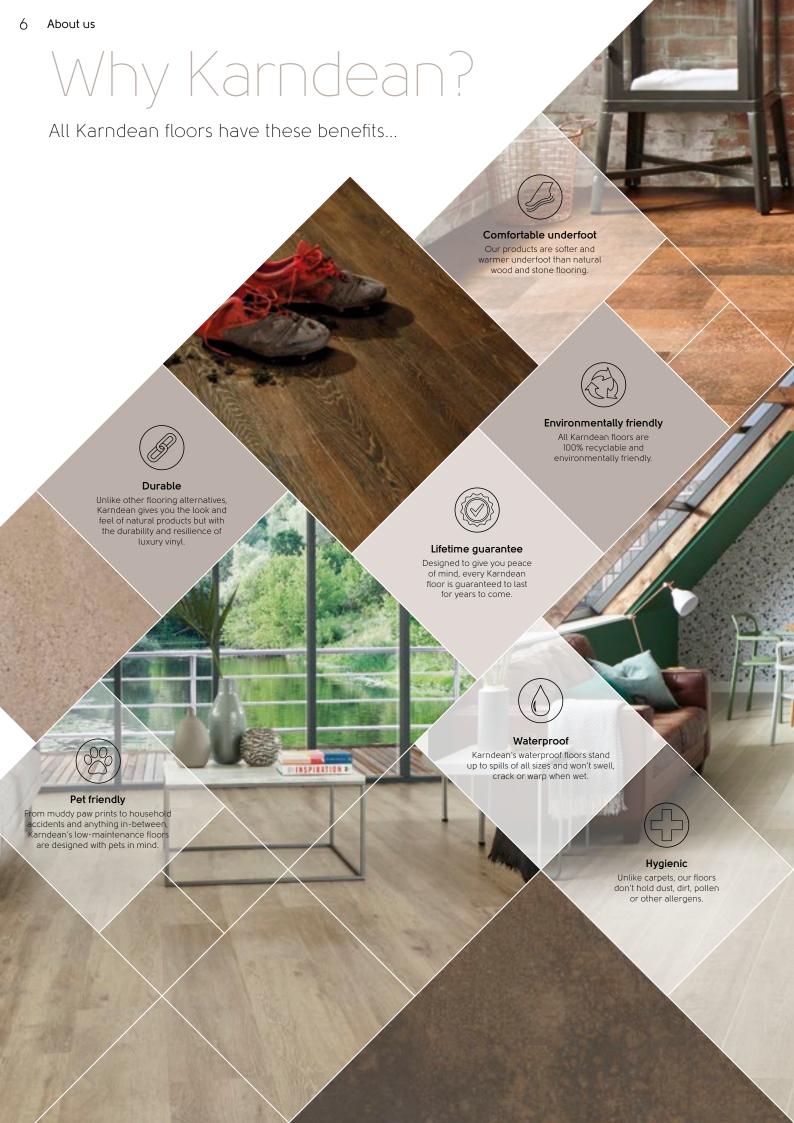
\ \ \ \ \ \ \ \ \ \ \ \ \ \ \ \ \ \ \	
Why Karndean?	6
Our ranges	9
New products	10
At a glance	16
	10
KARNDEAN IN THE	20
Kitchen	20
Bathroom	22
Living room	24
Living 100m	
GLUEDOWN RANGES	27
Why gluedown?	29
What is Designflooring?	30
Art Select	
Wood	35
Stone	51
Da Vinci	JI
	/ 1
Wood	61
Stone	69
Michelangelo	
Stone	77
Van Gogh	
Wood	85
	05
Opus	07
Wood	97
Stone	103
Knight Tile	
Wood	109
Stone	119
DESIGNELOORING COMPONENTS	
DESIGNFLOORING COMPONENTS (Fold-out guide) Decorative borders Design strips Design features	127 128 130 132
(Fold-out guide) Decorative borders Design strips Design features	128 130
(Fold-out guide) Decorative borders Design strips Design features  KALEIDOSCOPE	128 130 132
(Fold-out guide) Decorative borders Design strips Design features  KALEIDOSCOPE  HERITAGE COLLECTION	128 130 132 135
(Fold-out guide) Decorative borders Design strips Design features  KALEIDOSCOPE  HERITAGE COLLECTION  LOOSE LAY	128 130 132 135 143
(Fold-out guide) Decorative borders Design strips Design features  KALEIDOSCOPE  HERITAGE COLLECTION  LOOSE LAY Why loose lay?	128 130 132 135
(Fold-out guide) Decorative borders Design strips Design features  KALEIDOSCOPE  HERITAGE COLLECTION  LOOSE LAY Why loose lay? Karndean LooseLay	128 130 132 135 143 151 153
(Fold-out guide) Decorative borders Design strips Design features  KALEIDOSCOPE  HERITAGE COLLECTION  LOOSE LAY Why loose lay? Karndean LooseLay Wood	128 130 132 135 143 153 155
(Fold-out guide) Decorative borders Design strips Design features  KALEIDOSCOPE  HERITAGE COLLECTION  LOOSE LAY Why loose lay? Karndean LooseLay	128 130 132 135 143 151 153
(Fold-out guide) Decorative borders Design strips Design features  KALEIDOSCOPE  HERITAGE COLLECTION  LOOSE LAY Why loose lay? Karndean LooseLay Wood Stone	128 130 132 135 143 151 153 155 167
(Fold-out guide) Decorative borders Design strips Design features  KALEIDOSCOPE  HERITAGE COLLECTION  LOOSE LAY Why loose lay? Karndean LooseLay Wood Stone  RIGID CORE	128 130 132 135 143 151 153 155 167
(Fold-out guide) Decorative borders Design strips Design features  KALEIDOSCOPE  HERITAGE COLLECTION  LOOSE LAY Why loose lay? Karndean LooseLay Wood Stone  RIGID CORE Why rigid core?	128 130 132 135 143 151 153 155 167
(Fold-out guide) Decorative borders Design strips Design features  KALEIDOSCOPE  HERITAGE COLLECTION  LOOSE LAY Why loose lay? Karndean LooseLay Wood Stone  RIGID CORE Why rigid core?	128 130 132 135 143 151 153 155 167
(Fold-out guide) Decorative borders Design strips Design features  KALEIDOSCOPE  HERITAGE COLLECTION  LOOSE LAY Why loose lay? Karndean LooseLay Wood Stone  RIGID CORE Why rigid core?	128 130 132 135 143 151 153 155 167
(Fold-out guide) Decorative borders Design strips Design features  KALEIDOSCOPE  HERITAGE COLLECTION  LOOSE LAY Why loose lay? Karndean LooseLay Wood Stone  RIGID CORE Why rigid core? Korlok	128 130 132 135 143 151 153 155 167
(Fold-out guide) Decorative borders Design strips Design features  KALEIDOSCOPE  HERITAGE COLLECTION  LOOSE LAY Why loose lay? Karndean LooseLay Wood Stone  RIGID CORE Why rigid core? Korlok Wood	128 130 132 135 143 151 153 155 167 175
(Fold-out guide) Decorative borders Design strips Design features  KALEIDOSCOPE  HERITAGE COLLECTION  LOOSE LAY Why loose lay? Karndean LooseLay Wood Stone  RIGID CORE Why rigid core? Korlok Wood  Sample service	128 130 132 135 143 151 153 155 167 177 177
(Fold-out guide) Decorative borders Design strips Design features  KALEIDOSCOPE  HERITAGE COLLECTION  LOOSE LAY Why loose lay? Karndean LooseLay Wood Stone  RIGID CORE Why rigid core? Korlok Wood Sample service	128 130 132 135 143 151 153 155 167 175
(Fold-out guide) Decorative borders Design strips Design features  KALEIDOSCOPE  HERITAGE COLLECTION  LOOSE LAY Why loose lay? Karndean LooseLay Wood Stone  RIGID CORE Why rigid core? Korlok Wood  Sample service Online tools	128 130 132 135 143 151 153 155 167 177 177
(Fold-out guide) Decorative borders Design strips Design features  KALEIDOSCOPE  HERITAGE COLLECTION  LOOSE LAY Why loose lay? Karndean LooseLay Wood Stone  RIGID CORE Why rigid core? Korlok Wood  Sample service Online tools Contact us	128 130 132 135 143 153 155 167 173 175 177
(Fold-out guide) Decorative borders Design strips Design features  KALEIDOSCOPE  HERITAGE COLLECTION  LOOSE LAY Why loose lay? Karndean LooseLay Wood Stone  RIGID CORE Why rigid core? Korlok Wood  Sample service Online tools	128 130 132 135 143 153 155 167 173 175 177 184 185 186

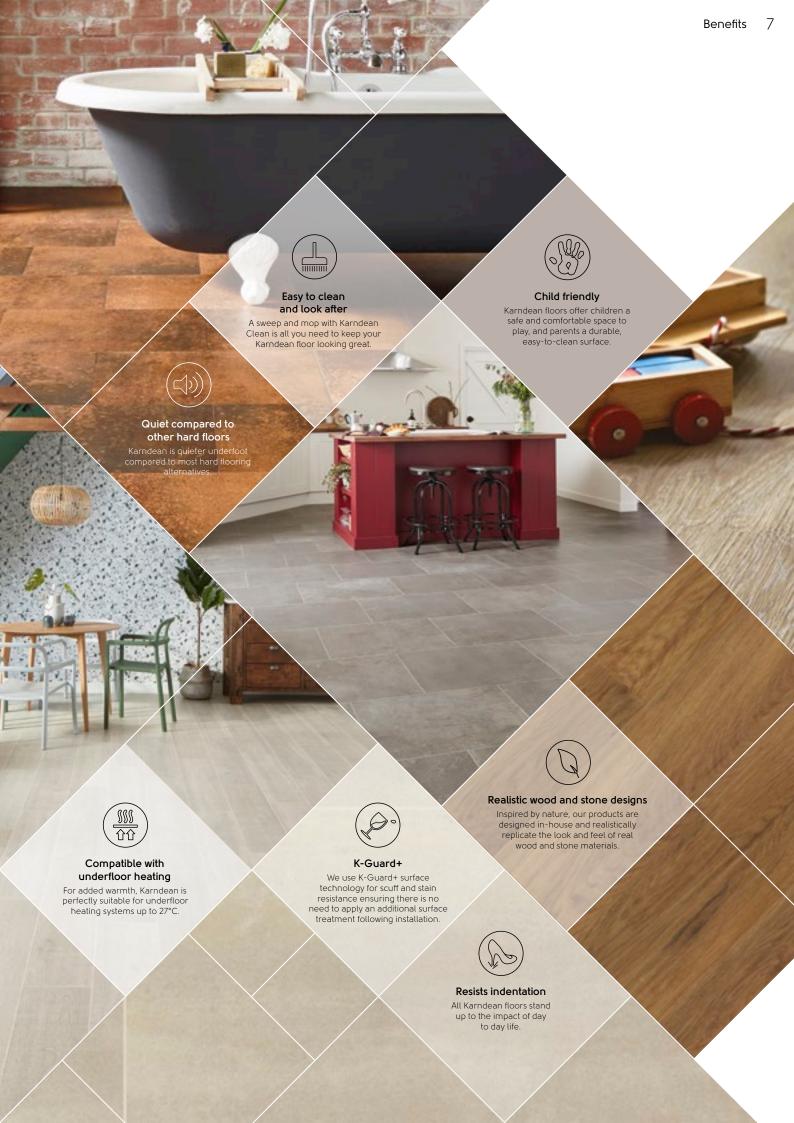


# At Karndean we see flooring differently...

We travel the world in our quest to bring you exceptional floors that inspire and delight. From the ancient forests of Europe, to the remote Australian outback and beyond, we seek out expressive and intriguing forms in the natural world to influence our unique floor designs.

By combining these original features with cutting edge design, we create simply beautiful floors that you'll love for a lifetime.





## Product overview

#### We offer three types of product:

gluedown, loose lay and rigid core.

#### Gluedown

















Individual tiles and planks are stuck down using adhesive.



Professional installation required.



Range of price points to suit different budgets.



Subfloor must be dry, smooth



Personalise with design strips and borders.



No expansion gap required.



Available in a wide range of designs, colours, textures and formats.

#### Loose lay



A new floor in less time. Quick and easy to install.



Suitable for upstairs rooms by reducing noise transfer by 13dB.



Minimises disruption by installing over most hard subfloors.



Suitable for damp subfloors found in some new builds and extensions.\*

#### Rigid core



A new floor in less time. Quick and easy to install.



Minimises disruption by installing over most uneven subfloors.



HoldFast Lifetime Warranty with 5G click-locking system.



Suitable for damp subfloors found in some new builds and extensions.\*



Suitable for upstairs rooms by reducing noise transfer by 19dB.



Enables preservation of existing floor.

## Ourranges

#### The right look for every room

We know that style is personal and every space is different. To help you find the right floor for your home, see what each of our ranges have to offer:

			Wear
Wood	Stone	Thickness	layer

	VVOOd	Storie	HIICKHESS	layei	
Art Select	V	✓	3.0mm	0.7mm	Lovingly created to reflect the natural materials that inspired them.  These planks and tiles give you timeless craftsmanship at your feet.
Da Vinci	V	J	3.0mm	0.7mm	Smooth slender planks and richly textured tiles with a modern twist. Bevelled edges create distinct definition.
Michelangelo		<b>√</b>	2.5mm	0.55mm	Make a statement with mosaics, metallics or soft contoured pebbles. Unique and character-packed surfaces.
Van Gogh	V		3.0mm	0.55mm	The authentic and natural character of real timber in a range of natural and weathered looks.
Opus	V	<b>√</b>	2.5mm	0.55mm	A selection of minimalistic wood, stone and abstract designs in a neutral colour palette.
Knight Tile	V	<b>√</b>	2.0mm	0.3mm	A range of fresh and vibrant contemporary and traditional wood and stone looks.
Kaleido SCOPE	J	✓	Various	Various	Add impact with a wide array of hues, shapes and patterns including cubes, hexagons, chevrons and woven designs.
Heritage Collection		<b>√</b>	2.5mm	0.55mm	Designed to give the opulent look of classic geometric tiles, from striking monochrome designs to beautifully blended traditional patterns.
Karndean LooseLay	J	<b>√</b>	4.5mm	0.55mm	A wide range of textured wood and stone designs, with realistic grains and textures. Innovative friction grip backing holds the product in place.
Korlok	V		6.5mm	0.55mm	Contemporary woods featuring a natural texture with matte finish and subtle bevel. Click-locking with built in acoustic underlay.

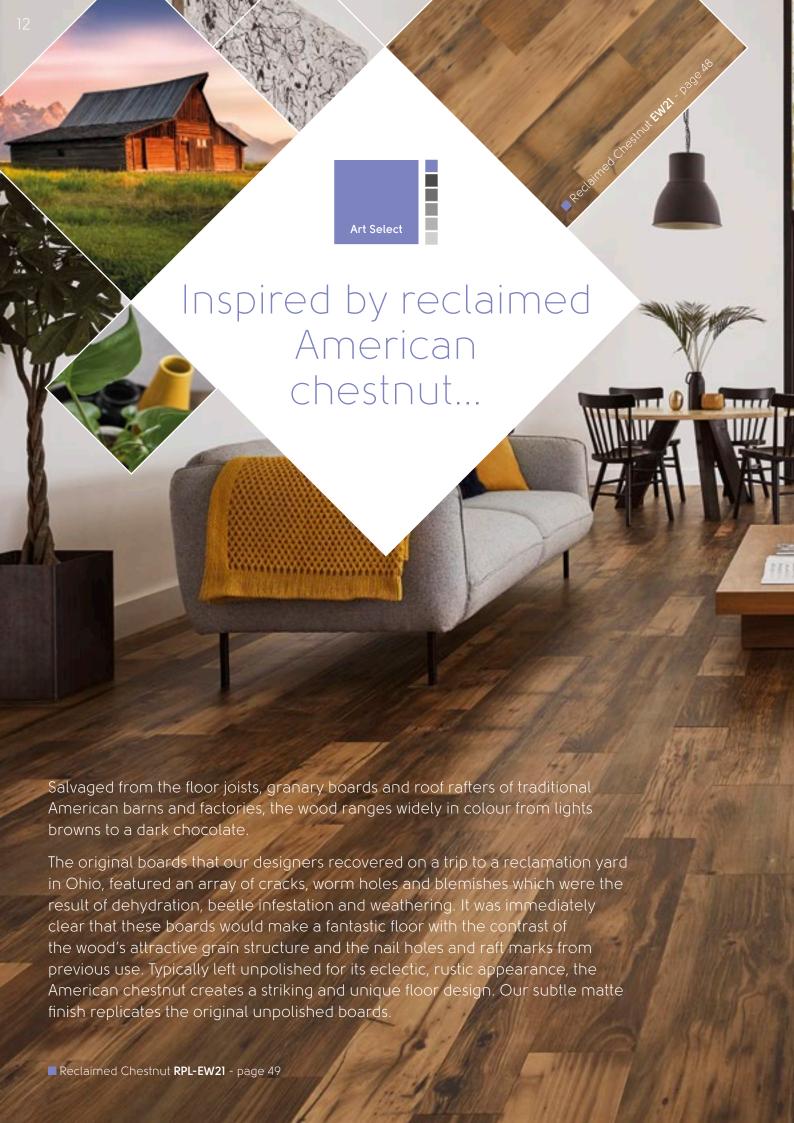




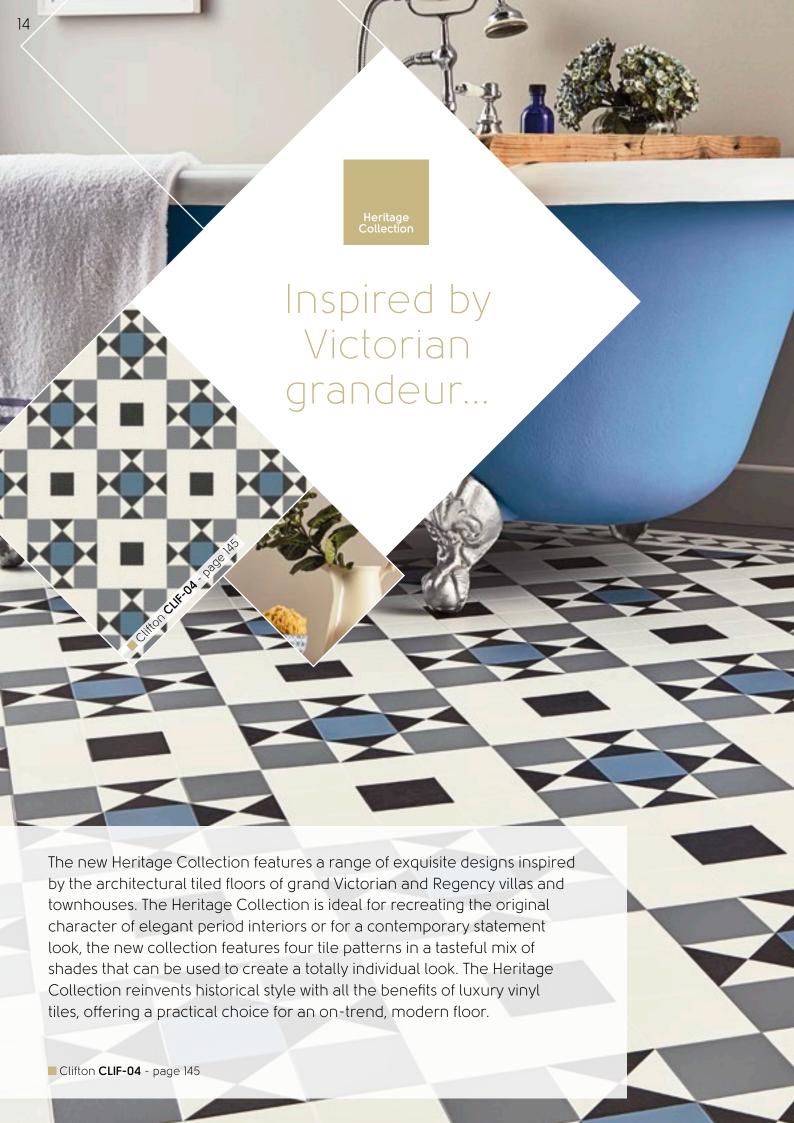
















## Wood at a glance - all ranges

Art Select	Da Vinci	■ Van Gogh	Opus	Knight Tile	■ LooseLay	■ Korlok	
■ KPI32 pg 110	■ SM-KPI32 pg lll	■ LLP311 pg 157	■ KP133 pg 111	■LLP306 pg 156	<b>■ WP422</b> pg 99	<b>■</b> VGW80T pg 86	■ KP105 pg 111
<b>™ KP136</b> pg 112	<b>■ WP423</b> pg 99	<b>SM-RL22</b> pg 37	RKP8113 pg 180	SM-KP99 pg 113	<b>WP418</b> pg 99	■ SM-KP138 pg 111	■ LLP308 pg 157
■LLP95 pg l6l	RL22 pg 41	■ VGW50T pg 87	■ AP01 pg 37	LLP94 pg 161	■ RKP8105 pg 179	<b>■ KP51</b> pg 112	<b>■ KPI38</b> pg 112
■VGW84T pg 87	■ VGW85T pg 87	RL01 pg 42	SBW-RL01 pg 37	<b>RPI02</b> pg 63	■ RP97 pg 64	WP411 pg 100	■ LLP92 pg 160
■ RKP8103 pg 181	■ LLP310 pg 157	■ LLP113 pg 161	■ LLP108 pg 161	■ KP94 pg 112	■ SM-KP94 pg 112	<b>SM-RL23</b> pg 37	RKP8116 pg 179
<b>■ KP95</b> pg 114	<b>WP314</b> pg 99	■ RPII pg 62	■ LLP317 pg 158	LLP101 pg 162	RL23 pg 41	■ EW13 pg 47	■ LLP105 pg 161
■ RKP8111 pg 180	■ RP90 pg 63	<b>■ EW10</b> pg 47	■VGW7IT pg 87	■ KP39 pg 115	RP98 pg 63	■ KP141 pg 116	■ VGW94T pg 89
■ VGW52T pg 87	RP103 pg 63	VGW44T pg 88	<b>■ KP40</b> pg 115	LLP305 pg 158	WP412 pg 99	RKP8115 pg 180	LLP109 pg 163
■ VGW92T pg 91	LLP97 pg 162  VGW76T pg 91	RP104 pg 67  KP97 pg 115	■ VGW53T pg 90	■ KP91 pg 115  ■ HC02 pg 44	RP91 pg 64	KP67 pg 115 ■ VGW93T pg 91	■ SM-RL20 pg 38

## Stone at a glance - all ranges





If you are looking for something completely different, look to our Kaleidoscope range. Kaleidoscope by Karndean Designflooring features a wide array of hues, shapes and patterns including cubes, hexagons and woven designs, all carefully crafted by our in-house product designers to offer 3D impact, movement or visual contrast.

■ Michelangelo ■ Opus





Designed to give the opulent look of classic geometric tiles, the Heritage Collection features striking monochrome designs to beautifully blended traditional patterns, the collection reflects both the classic elegance of historic homes and the boldness of contemporary trends. Ideal for recreating the original character of elegant period interiors or for a contemporary statement look, the collection features a tasteful mix of shades that can be used to create a totally individual look.

## Karndean in the Kitcher

The kitchen is the hub of the home and without a doubt the room where your floor works hardest. From accidental food and drink spills to the hustle and bustle of rushed mornings, parties and gatherings, your kitchen floor has to put up with a lot. A Karndean floor in your kitchen not only looks great, it's also easy to clean and hygienic.



Waterproof




Easy to clean



Durable



















## Karndean in the 3athroom

Karndean Designflooring is warm underfoot and waterproof, making it ideal for your bathroom. With Karndean, you can achieve the look you want but without the practical limitations of natural stone and wood, meaning your bathroom floor will remain in great condition for many, many years to come.




Waterproof



Compatible with underfloor heating



Comfortable underfoot






Drift **CER17** - page 72



**Explore by Room** 

on our website















# Karndean in the Living room

A living room is a space with so many different functions. From a quiet, cosy reading space to a place where you can gather with friends to watch the game, your living room needs to be functional, but it also needs to look great and reflect your unique style. A Karndean floor in your living room can help you achieve all this and still make a real statement. Durable yet stylish, let us inspire you...



Lifetime guarantee




Realistic wood and stone designs



Comfortable underfoot




























Our gluedown ranges offer our widest choice of colours and formats. Features such as textured emboss or our premium handscraped finish, wide bevels or flat edges make each range unique to Karndean and serve to highlight the faithful replication of the original wood and stone that inspired each of our products.

#### What makes Gluedown unique?



No expansion gap required



Range of price points

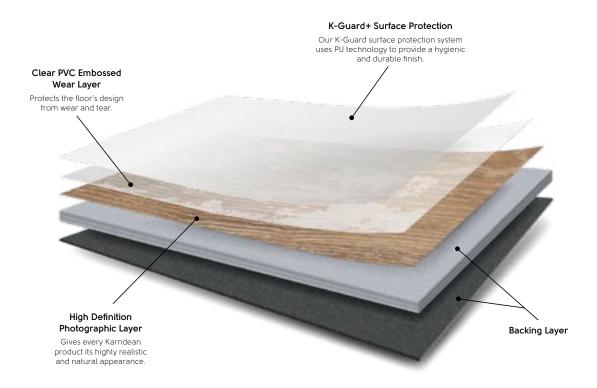


Available in a wide range of designs, colours, textures and formats



Can be personalised with design strips or complementary borders

#### Gluedown's construction



## What is Designflooring?

The beauty of Karndean is that you can take any of our products and, with a little imagination, create your own design within minutes.

When deciding which Karndean flooring you want to use, the advice we always give is to make sure you consider what is going to tie everything together and make most of the space. Look at the cabinets, the wallpaper, countertops, furniture and use these different elements to help you to decide which type of flooring is going to look best.

See page 131 for our fold-out guide to **Designflooring Components**.



## Wood

Let's look at one of our Da Vinci wood products, RP41 Australian Walnut









Or add a border for that wow factor...



## Stone

Using one of our Knight Tile stone products, **ST14 Cumbrian Stone** 



Tíles can be laíd dírectly edge-to-edge for a full stone effect...



Or create a herringbone pattern...



#### Take the example of a kitchen installation

#### The first decision is: WOOD or stone?

If your countertops are wood butcher block, you could opt for a wood design in the same shade or a contrasting shade. However, in this case, as there is a lovely mottled cream and grey granite to

work with, we felt that stone was the way to go.





Next we needed to pick our

#### main floor tile

and for this kitchen we decided on Knight Tile's Portland Stone as it highlighted the robin's egg blue of the cabinets and the grey and black specks in the countertop. Visually, the rectangular shape helps to make the space look wider.



Once the main floor is chosen you can then start the fun part of choosing your

#### design components.




As this is a stone design, we first considered whether or not we wanted to add a strip. You can go without, however a strip makes more of a statement so we definitely wanted one.

We narrowed it down to three:

#### DS15 Clay, DS16 Charcoal and DS10 Chalk.

We decided on DS10 as it is smooth with minimal texture and the white gives a clean and minimalistic finish to the floor. You could lay the floor straight with the strip.





But for this floor we went for a brick laid effect to add more visual interest in the space.


Now this floor could be finished, but...

we weren't quite done yet!

We offer ready made borders that go perfectly with these tiles.

With three borders to choose from, we opted for the Light Mosaic border to keep the space nice and light. It really worked and is the perfect finishing touch to this space.









With Karndean it's not just about laying the floor, but also how you design it. Just by reading the space and paying attention to detail, it's easy to create a stylish look that is unique to your home.





Full of charm and character, our premium Art Select wood collection brings the natural beauty of real wood to life in your home.

Through meticulous attention to detail and careful selection of some of the most beautiful and inspiring natural woods, our Art Select wood collection includes our most intricate designs and realistic embosses. Each plank is handcrafted to reflect the unique grains, knots and textures of natural wood, but unlike real wood, we're able to design a floor that's not only beautiful and realistic, but is also practical.


Everything that a beautiful wood floor should be, and so much more, each of our Art Select woods tells its own story.

Art Select
Wood

## Art Select Art Select Parquet Inspired by traditional parquetry, we've taken classic parquet and crafted a collection that will transform any room in your home with our most intricate and elegant oak designs. Charming and sophisticated, our parquet flooring can be arranged in a variety of patterns. Make the most of open plan living spaces and 'room to room' layouts by teaming our stunning Art Select Parquet designs with their matching full length planks. Glacier Oak SM-RL21



















### Comfortable underfoot

Our products are softer and warmer underfoot than natural wood and stone flooring.













Why not add a decorative border to your floor? See page 131 for more information.











## Lifetime guarantee

Designed to give you peace of mind, every Karndean floor is guaranteed to last for years to come.














### Comfortable underfoot

Our products are softer and warmer underfoot than natural wood and stone flooring.












#### K-Guard+

For scuff and stain resistance, K-Guard+ ensures there is no need for an additional surface treatment following installation.









### Lifetime guarantee

Designed to give you peace of mind, every Karndean floor is guaranteed to last for years to come.









Effortlessly stylish and one of a kind, our premium Art Select stone collection brings the natural beauty of travertine, slate, marble and limestone to life in your home.

Expect our most authentic designs and realistic embosses, handcrafted to reflect the unique patterns and textures of real stone.

Precious and individual, each of our Art Select stones tells its own story.

Art Select **Stone** 













































# Sample Service

Can't decide? Try a sample in the comfort of your own home. Order online or visit a retailer or our showroom to pick out your favourites. See page 184.









Each of our Da Vinci planks feature a wide bevelled edge and light surface finish, creating a traditional look with a modern twist heavily influenced by reclaimed materials and the aging processes applied to achieve a rustic finish.

With a wide range of colours and designs from the pale tones of American Oak to the richness of Australian Walnut, there's something to suit any decor.

# Da Vinci **Wood**























### K-Guard+

For scuff and stain resistance, K-Guard+ ensures there is no need for an additional surface treatment following installation.






















Our Da Vinci collection offers the rich textures of natural stone, weathered steel, woven fabric and more, all with a comforting warmth unique to Karndean Designflooring.

The wide bevel adds definition to each tile and our range of complementary borders and design strips provide the perfect finishing touch.

# Da Vinci **Stone**











Spirito Limestone **LST04** with DS10 3mm design strip



#### Comfortable underfoot

Our products are softer and warmer underfoot than natural wood and stone flooring.









Why not add a decorative border to your floor? See page 131 for more information.







### Waterproof

Karndean's waterproof floors stand up to spills of all sizes and won't swell, crack or warp when wet.























Our Michelangelo collection contains some of our most unique designs. The soft contours of our Pebble and the contemporary Metallic effects use some of our most advanced techniques of registered embossing.

You can create a truly unique look by using Mosaic, Pebble and Metallic effect tiles, available in a variety of colours.

# Michelangelo **Stone**









Why not add a decorative border to your floor? See page 131 for more information.



# Lifetime guarantee


Designed to give you peace of mind, every Karndean floor is guaranteed to last for years













# Navarra Chalk MS2

# Sample Service

**Can't decide?** Try a sample in the comfort of your own home. Order online or visit a retailer or our showroom to pick out your favourites. See page 184.











# Waterproof

Karndean's waterproof floors stand up to spills of all sizes and won't swell, crack or warp when wet.









Our popular Van Gogh collection captures the look of real wood in a variety of colours and designs from traditional rustic to cool contemporary.

Large planks, distinctive grain details and a subtle texture create a style that works in any space.

Van Gogh **Wood** 









# Lifetime guarantee

Designed to give you peace of mind, every Karndean floor is guaranteed to last for years to come.















# Compatible with underfloor heating

For added warmth, Karndean is perfectly suitable for underfloor heating systems up to 27°C.

















### Comfortable underfoot

Our products are softer and warmer underfoot than natural wood and stone flooring.

















### K-Guard+

For scuff and stain resistance, K-Guard+ ensures there is no need for an additional surface treatment following installation.
















# Sample Service

**Can't decide?** Try a sample in the comfort of your own home. Order online or visit a retailer or our showroom to pick out your favourites. See page 184.









Our Opus collection brings you a fresh modern feel in some of our largest plank sizes. The wide range of tones and mix of surface finishes combined with clean lines means you can achieve a sense of simplicity and visual space whatever your colour scheme.

# Opus **Wood**


























# Child friendly

Karndean floors offer children a safe and comfortable space to play, and parents a durable, easy-to-clean surface.









Our Opus collection includes a range of contemporary stone effects available in some of our largest tile sizes. The smoother surface and range of colours create a really clean, modern look to suit most spaces. Add complementary design strips between tiles for a realistic grout effect.

# Opus **Stone**











# Waterproof

Karndean's waterproof floors stand up to spills of all sizes and won't swell, crack or warp when wet.











# Sample Service

**Can't decide?** Try a sample in the comfort of your own home. Order online or visit a retailer or our showroom to pick out your favourites. See page 184.
















Our Knight Tile wood collection offers our widest range of planks at our most affordable prices, ensuring there's something for everyone. Choose from a variety of design strips and borders to personalise your space.

Knight Tile **Wood** 









#### Comfortable underfoot

Our products are softer and warmer underfoot than natural wood and stone flooring.





















































In our Knight Tile collection, you'll find a great selection of effects and styles to suit your needs, at our most affordable prices. Each colour and design reflects a wide range of natural materials from classic pale to contemporary dark stones for any space in your home.

# Knight Tile **Stone**







## Sample Service

**Can't decide?** Try a sample in the comfort of your own home. Order online or visit a retailer or our showroom to pick out your favourites. See page 184.
























#### K-Guard+

For scuff and stain resistance, K-Guard+ ensures there is no need for an additional surface treatment following installation.









## Decorative borders

We offer a wide variety of border designs in a selection of colours. These designs often feature two colours, one in the same as the main floor you've chosen, which is used in the main pattern, and another contrasting colour, which acts as the background of the design. We also have two new border designs, Accent and Quadrant, which are made from just one product, playing with texture and bevels rather than colour, for a more seamless, contemporary look.

Some products have multiple borders available, so use the colourful range key and product code listings on the following pages to discover all of your options.

Using design strips to create a border is also a popular way to frame your room. Use three or more strips to create a tramline border or keep it simple by using just one strip as a keyline border. Our brochure has examples throughout of how design strips can be used by themselves or in multiples to add a border around the room.

Don't worry if you can't find a pre-designed border to match your chosen floor; we also offer a custom design service if you would like a design in a colour not shown.

# Design strips

Design strips are narrow pieces of luxury vinyl tile which can be put between our planks and tiles. They allow you to finish off the design of your floor with some realistic touches, such as adding a strip to create a grout effect between tiles, or between planks for a ship's decking effect (example on page 93).

Design strips are available in a variety of colours and widths. The wider the strip, or bolder the colour, the more impact it will have and the beauty of our strips versus real grout is that they won't stain or fade and they don't have to be sealed.

The choice of colour is completely up to you. You may want to choose a design strip in a colour that matches the wall tiles in your bathroom, for example, to help tie in elements that are already in your room to your new floor. Alternatively, you could choose a colour which helps the overall look of your floor feel either more contemporary or more traditional, enhancing the design of the product you've chosen.

# Design features

We also offer eight pre-designed features that can be combined with the majority of our floors to add a statement centrepiece to any room. See page "Your guide to" on page 132 for details.

# Your guide to decorative borders

Border		use	with	made up of	width
Accent			CER14	CER14	1.5"
Bamboo	1 KING KING KING KING K		KP38	KP38/KP40	4"
Bamboo	以外に用水に用いたり大人の大人の		KP39	KP39/KP38	4"
Bamboo	はれたのかなりなりの		KP40	KP40/KP38	4"
Basque			CK25	CK25/DS18	6"
Block			MLC08	MLC08/DS18	4"
Block			RP41	RP41/DS01	3"
Block			ST5	ST5/DS04	4"
Canterbury	XXXXXXXXXXXX		LST05	LST05/DS10	2"
Cube	<i>*</i>		MX92	MX92/MX95	5″
Dark Mackintosh			ST13	ST14/ST13/DS10	2"
			ST14	ST14/ST13/DS10	2"
			ST13	ST13/ST14/T100/DS10	1"
Dark Mosaic			ST14	ST13/ST14/T100/DS10	1"
			T100	ST13/ST14/T100/DS10	1"
Davyne			CER15	CER15/AF06	3"
Davyne			CER15	CER16/CER15/AF06	3"
			CER16	CER16/CER15/AF06	3"
Diamond	• • • • • • • • • • • • • • • • • •		T90	T90/T74	3"
Diamond	<b>* ***********</b>		LM16	LM15/LM16	2.5"
Domino	×		KALII	SP111/SP211	4"
			SPIII	SPIII/SP2II	4"
Domino	×		KAL12	WP311/WP318	4"
			WP311	WP311/WP318	4"
Keystone			MX97	MX97/MX98	4"
Kousa	><><><><><>		CER20	CER20/CER21	1.8"
Kousa Framed			CER19	CER19/DS12	3"
Light Mackintosh			ST13	ST13/ST14/DS10	2"
<b>J</b>			ST14	ST13/ST14/DS10	2"

Border		use	with	made up of	width
Light Mosaic			STII	ST11/ST12/ST13/DS10	1"
			ST12	ST11/ST12/ST13/DS10	1"
			ST13	ST11/ST12/ST13/DS10	1"
Mackintosh			LST04	LST04/LST05/DS10	2"
			LST05	LST04/LST05/DS10	2"
Mosaic			LST03	LST03/LST04/LST05/DS10	1"
			LST04	LST03/LST04/LST05/DS10	1"
			LST05	LST03/LST04/LST05/DS10	1"
Portobello	$\times$		T101	T101/DS14	4"
Portobello	$\times$		ST5	ST5/DS15	4"
Quadrant			RL20	RL20	2"
Quadrant			RL21	RL21	2"
Quadrant			RL22	RL22	2"
Quadrant			RL23	RL23	2"
Quadrant			CER13	CER13	2"
Quadrant			KP94	KP94	2"
Quadrant			KP138	KP138	2"
Rhombus	\$ 000000000000000000000000000000000000		MX95	MX95/MX97	4"
Wave	CRRRRRRRRRRRRRR		MX98	MX98/MX97	4"
Weave			KP40	KP32/KP38/KP40	4"
Windsor			KP40	KP40/KP70	2"
Windsor			ST15	STI5/DS12	2"
Windsor	医多种性性 化二甲基甲基甲基甲基甲基甲基甲基甲基甲基甲基甲基甲基甲基甲基甲基甲基甲基甲基甲基		STI6	ST16/DS12	2"
Windsor			ST17	STI7/DS12	2"
Windsor			T88	T88/DS17	2"
Zigzag	· ////////////////////////////////////		LM22	CC06/LM22/LM16	2.5"
J - J			CC06	CC06/LM22/LM16	2.5"



These design strips are available in 3mm, 5mm and 10mm widths, for use with all our floors.



#### Compatible with...



Use with Art Select and Da Vinci floors, in 30mm width.



Spring Oak RL01\*\*

Dawn Oak HC01\*\*


#### Compatible with...







These design strips are available for use with all our floors, in 3mm, 5mm and 10mm widths.



#### Compatible with...



Grout strips are 3mm and 5mm wide and available for use with Art Select\*, Da Vinci\*, Michelangelo, and Opus floors.



Beige AF06

Ivory AF05

Taupe AF04

Brown AF02

Chestnut AF07

Black AF01

<sup>\*</sup> Due to Art Select and Da Vinci's bevelled edge, these strips can only be used between planks or tiles and not along a cut edge.

\*\* Only available for use in borders. Please note, these strips are bevelled.

We offer a range of design extras to allow you to add your own Designflooring inspiration to your floor. Throughout this brochure you will find examples of ways to use design strips, borders and features, to help create your own unique space.

This fold-out guide allows you to browse the brochure and view available design options at the same time, to help you decide which design strip and/or border will work best for you.

Some of our products are only available with certain design strips. This is because our products come in different thicknesses, so you need a design strip which matches the depth of the product.

The colourful key above each section of the fold-out refers to the product range the strips are available in. To find out if the product you are looking at will work with the design strip, match the colour of the range logo on the product page to the icon next to the design strip.

For more information and guidance about the numerous design options you can add to your space, or our custom design service, please speak to your nearest retailer.

Visit www.karndean.com/far and enter your postcode, or call our team on 01386 820200.

# **Tips**

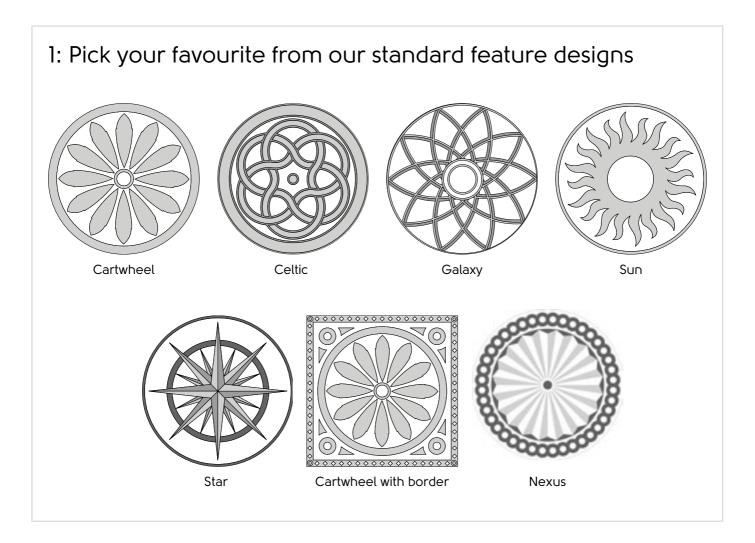
- Lay planks on a 45 degree angle, or tiles in a diamond formation, to make narrow spaces such as hallways or bathrooms feel wider.
- Choose a contrasting strip colour to make the design of the product stand out.
- For more of a subtle addition, use a design strip in a similar colour to the main floor, but play around with laying patterns, letting design rather than colour become the feature.
- Borders don't have to just go around the edge of a room. Try using them in a large space or hallway to create the effect of a rug, with the border acting as the edge of the rug, or by placing it around a feature in the room, such as a kitchen island.



# Designflooring components

(Fold-out guide)

# Your guide to design features



# 2: Choose your own colours

We recommend you make the background colour of your chosen feature the same as your floor, then choose remaining colours to coordinate with the finishes in your room.

# 3: Decide on a size

You can select the size of your feature to fit perfectly into any shape of room. Our features come in a standard 36" size, but can be scaled up or down to suit. Talk to your local retailer who can advise you on getting the right size for your space.

# Looking for a bespoke design?

If you're looking for something a little bit different, you can design your own unique feature. Speak to your nearest retailer for help creating a truly custom floor for your home.







Our Kaleidoscope can help you achieve 3D impact, movement and visual contrast, allowing shapes and patterns to work in both small and large spaces alike. Each geometric floor has been cleverly cut from our authentic wood and stone designs.













#### Comfortable underfoot

Our products are softer and warmer underfoot than natural wood and stone flooring.












Apex KALO6



### Easy to clean and look after

A sweep and mop with Karndean Clean is all you need to keep your Karndean floor looking great.











Why not add a decorative border to your floor? See page 131 for more information.





## Sample Service

Can't decide? Try a sample in the comfort of your own home. Order online or visit a retailer or our showroom to pick out your favourites. See page 184.





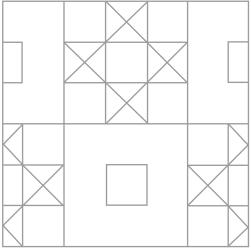


Designed to give the opulent look of classic geometric tiles, the Heritage Collection features striking monochrome designs to beautifully blended traditional patterns, the collection reflects both the classic elegance of historic homes and the boldness of contemporary trends. Idea for recreating the original character of elegant period interiors or for a contemporary statement look, the collection features a tasteful mix of shades that can be used to create a totally individual look.

Heritage









**Clifton** is a timeless, classic pattern using square and triangular tiles to create a star and square effect. A pattern that looks stylish in traditional black and white, Clifton also offers calm neutral combinations in taupe or dove grey, or a contemporary mix of dove grey and azure blue shades balanced with soft-white and black highlights.



For a sophisticated finish around the edge of the room, why not choose a coordinating diamond decorative border?








**Mayfair** is a traditional pattern frequently found in the entrance halls of Victorian homes and is offered in a classic colour combination of blue and terracotta or as a modern interpretation with a combination of shades of blue, crimson and gold.

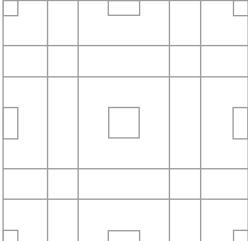


#### Lifetime guarantee

Designed to give you peace of mind, every Karndean floor is guaranteed to last for years to come.








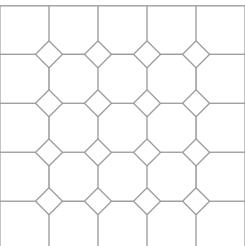


For a sophisticated finish around the edge of the room, why not choose a coordinating brick decorative border?

**Lansdown** presents a clean and contemporary grid effect which looks stunning in a simple yet elegant black and white pattern or highlighted with a bold blue or green inset. For a more modern look, a softer, understated option is offered in a combination of dove grey and white.








The opulent **Montpellier** mixes octagonal tiles with square insets in a contrasting shade for a neo-classical style. Presented in eight suggested colourways, traditional colours such as terracotta, black and white are combined for a classic look, or offered in a statement design with contemporary grey, pink, blue or taupe shades. For full selection see page 195.

### Sample Service

Can't decide? Try a sample in the comfort of your own home. Order online or visit a retailer or our showroom to pick out your favourites. See page 184.











# Why \_oose lay?

Our loose lay range, Karndean LooseLay, features our K-Wave friction grip backing which helps hold the product in place. It creates a strong bond to the subfloor using a combination of weight and friction. Perfect for temporary and permanent use, Karndean LooseLay is ideal if you are interested in changing out the flooring frequently or want to reduce sound passing to the room below. What's more, it's quick and easy to install.



A new floor in less time. Quick and easy to install.



Suitable for upstairs rooms by reducing noise transfer by 13dB.



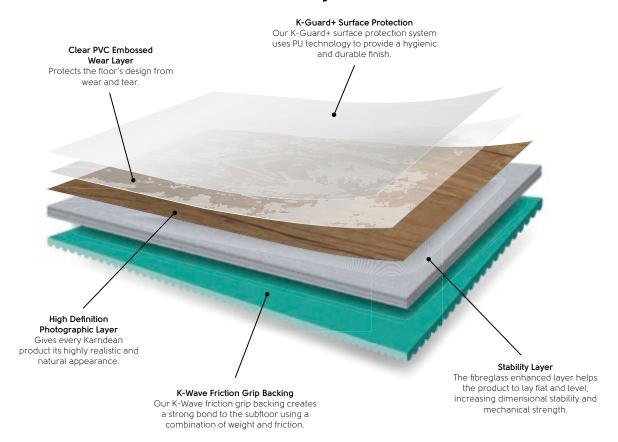
Minimises disruption by installing over most hard subfloors.



Suitable for damp subfloors found in some new builds and extensions.\*

\*Subfloors with relative humidity of up to 95%

# Karndean LooseLay's construction







Our Karndean LooseLay wood collection features a wide-ranging palette of colour, such as the distressed, grey hues of Hudson, the deep chocolate tones of Dover and the vibrant copper tones of Winchester. Choose from traditional oak looks, contemporary blends and exotic species, all with our K-Wave friction grip backing that makes Karndean LooseLay unique.

Karndean LooseLay **Wood** 





















#### Quick and easy to install

With its K-Wave friction grip backing, Karndean LooseLay is quick and easy to install.




















#### Acoustic qualities

Reduces noise transfer to rooms below, making it perfect for upstairs bedrooms, playrooms or attic/loft conversions.











#### Quick and easy to install

With its K-Wave friction grip backing, Karndean LooseLay is quick and easy to install.


























Our Karndean LooseLay stone collection presents popular stone effects including travertine, concrete and slate, each in a large-format rectangular tile. Choose from plainer colour tones such as the light grey Colorado and the coffee hues of Arizona or introduce a striking statement with the bold colours of Georgia and Texas. Pennsylvania and Nevada offer a twist to traditional tile looks with their textile option.

Karndean LooseLay **Stone** 





# Sample Service

**Can't decide?** Try a sample in the comfort of your own home. Order online or visit a retailer or our showroom to pick out your favourites. See page 184.













#### Waterproof

Karndean's waterproof floors stand up to spills of all sizes and won't swell, crack or warp when wet.









Korlok, our rigid core range, is ideal for installations where acoustics, uneven subfloors or preservation of existing hard floors need to be considered. Its 5G locking mechanism allows for quick installation and the pre-attached backing means no separate underlay is required.



A new floor in less time. Quick and easy to install.



Minimises disruption by installing over most hard subfloors.



HoldFast Lifetime Warranty with 5G click-locking system.



Suitable for damp subfloors found in some new builds and extensions.\*



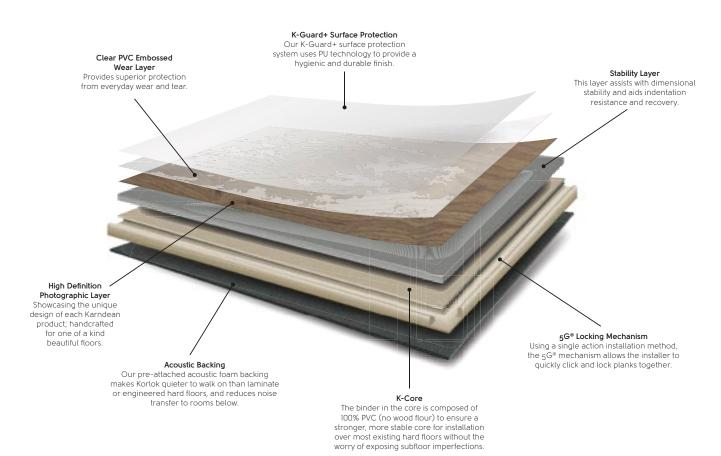
Suitable for upstairs rooms by reducing noise transfer by 13dB.



Enables preservation of existing floor.

\*Subfloors with relative humidity of up to 95%

# Korlok's construction








Our Korlok range features
1420mm x 225mm (56" x 9") planks
with proprietary K-Core technology, a
5G locking mechanism and a specially
formulated acoustic backing.

Together these layers form a product that is strong and stable, and able to be installed quickly and easily over most existing hard floors, as well as over imperfect subfloors. Korlok offers impressive acoustic benefits in reducing noise transfer to rooms below.

Korlok **Wood** 










## **Acoustic qualities**

Reduces noise transfer to rooms below, making it perfect for upstairs bedrooms, playrooms or attic/loft conversions.







## Sample Service

Can't decide? Try a sample in the comfort of your own home. Order online or visit a retailer or our showroom to pick out your favourites. See page 184.













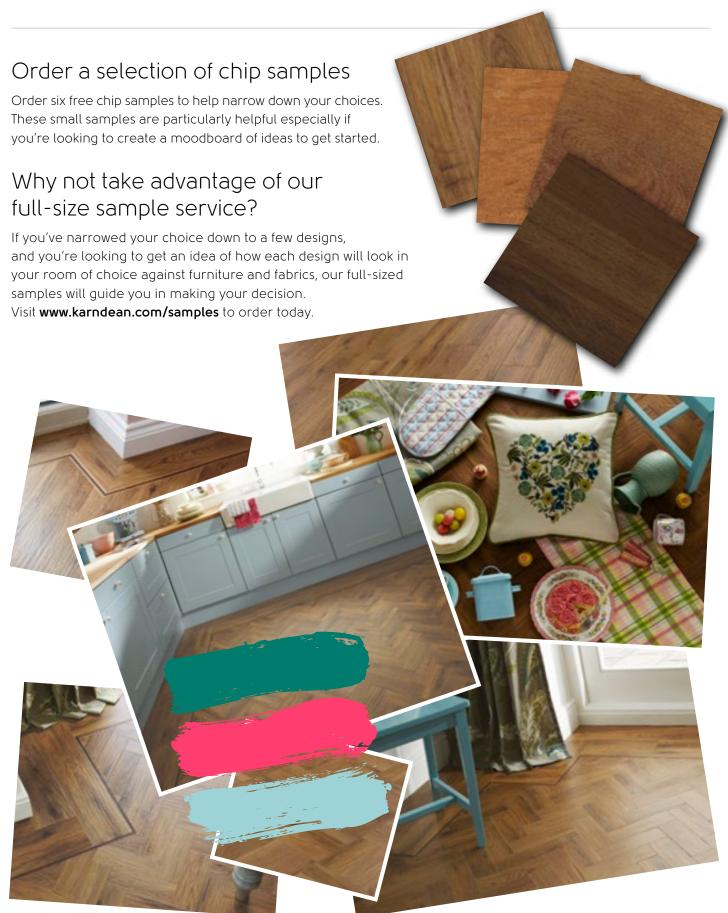
#### Installs over existing most hard floors

Korlok can be installed over most existing hard floor coverings.



# Sample service

At Karndean, we know how important it is to help you visualise what your floor will look like with your walls, furniture and accessories, so use our sample service to help.

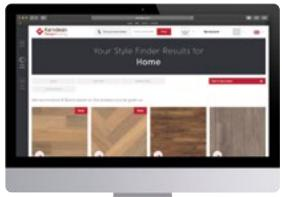


## Online tools

We have worked hard to develop useful digital tools to allow you to narrow down your colour choices and help you visualise what your floor will look like in your own home.

#### Style Finder

Our Style Finder tool is designed to help you narrow down your choices when choosing Karndean Designflooring for your home. Answer a few simple questions, and based on your answers, we will narrow down our products to show you our top picks for your next project. Or take a look at our Product Selector app, that contains our whole product range.



#### Moodboards

Our new Moodboards tool allows you to create personal moodboards with links to your favourite products, images and posts to look back on later or share with family and friends.



#### Floorstyle

Our Floorstyle Floor Designer tool contains our entire catalogue of products. You can select your favourite designs and see them in a variety of typical room settings. Floorstyle also allows you to change angles and laying patterns, add grout effect strips to the design, compare floors side beside, and also share your creations.





#### See it in your own home

If you'd like to see what your favourite floors look like in your very own home, try our Augmented Reality App. Our clever app allows you to place any selected Karndean flooring in your home so you can see what it would look like in-situ.



## Find your local Karndean retailer and create a simply beautiful floor you'll love for a lifetime

You will only truly appreciate the stunning beauty of a Karndean floor by seeing it in-person. We support a network of over 2,000 independent retailers across the UK and Ireland, where you'll be able to do just that, as well as receive expert help and support when choosing and installing your dream floor. To provide complete peace of mind, Karndean products purchased through these retailers will receive our marketleading lifetime guarantee.







#### Why not visit our Design Showroom?

Based at our headquarters in the beautiful Vale of Evesham, we always have the latest products on display, with over 500m<sup>2</sup> of ideas and designs to inspire you.

As well as seeing the full range of Karndean Designflooring, you can speak to our trained advisors, use our design tables to try out your design ideas and take away full sized samples with you. We even have a children's area if you want to bring them along on your visit.



#### Contact us

Crab Apple Way, Vale Park, Evesham. Worcestershire WRII IGP

Tel: 01386 820182 designshowroom@ karndean.co.uk

#### Opening times:

Monday - Friday 9am - 5.30pm

Saturday

9am - 5.00pm

Sundays and Bank Holidays

10am - 4.00pm

Our showroom is open throughout the year with the following exceptions:

Easter Sunday Christmas Day Boxing Day New Year's Day

Opening times may vary over the Christmas period, please visit the website for full details www.karndean.com

#### Transferable Purchase Guarantee

All Karndean floors come with a lifetime guarantee giving you peace of mind that it will last for years to come.

If you purchased your Karndean Designflooring through a Karndean Retail Partner your guarantee will have the added benefit of it being transferable. This means that if you sell your house within your guarantee period, you can pass the guarantee on to the new owners.

## Cleaning and maintaining your Karndean floor

protect against everyday wear, spills and scuffs. This makes it easier to maintain, giving you peace of mind that your Karndean floor will look great for years to come.

We have a dedicated section on the website with videos which explain how best to look after your Karndean floor and covers lots of frequently asked questions from our customers. Visit www.karndean.com/cleaning for more information.

> We also have our own Floor Care Kits that can be ordered from your local retailer, or on our website which include everything you need for a simple cleaning routine.




#### Inside your Floor Care Kit

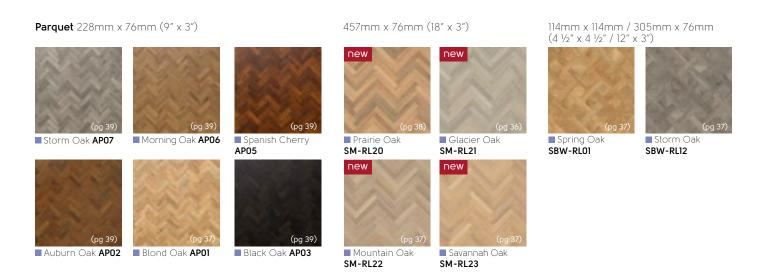
Regular cleaning with a pH neutral cleaner such as Karndean Clean will help keep your floor at its best.

Over time you may want to treat your floor to some extra care. We recommend every six to twelve months, depending on wear, that you strip and refresh your floor using Karndean Remove and Karndean Refresh, to further enhance its look and durability.

### Art Select Wood

Thickness: 3mm Wear layer: 0.7mm Bevel: Standard





Thickness: 3mm Wear layer: 0.7mm Bevel: Standard

915mm x 76mm (36" x 3")



## Van Gogh Wood


Thickness: 3mm Wear layer: 0.55mm Bevel: Micro

1219mm x 178mm (48" x 7")




### )pus Wood

Thickness: 2.5mm Wear layer: 0.55mm



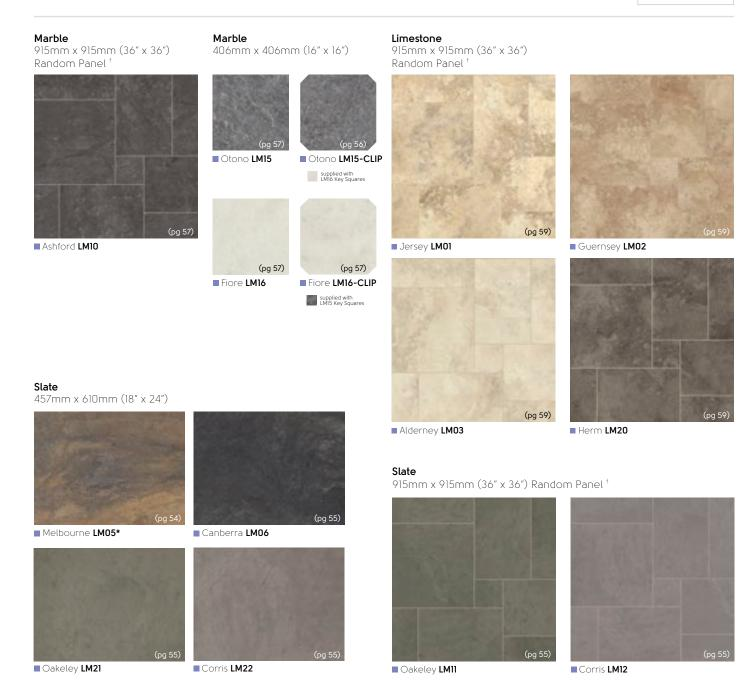
#### Knight Tile Wood

Thickness: 2mm Wear layer: 0.3mm Bevel: No



#### Art Select Stone

Thickness: 3mm Wear layer: 0.7mm Bevel: Standard



#### **Travertine** 457mm x 610mm (18" x 24")



152mm x 915mm (6" x 36")




<sup>†</sup> Each panel is created from nine assorted tiles with design strips. Offsetting tiles are also included to create a natural look.

<sup>\*</sup> Please note: as a feature of the design, these products incorporate a high colour variation between individual tiles.

#### Da Vinci Stone

Thickness: Wear layer: 0.7mm Standard

406mm x 406mm (16" x 16")



## Michelangelo Stone

Thickness: 2.5mm Wear layer: 0.55mm



Adriatic


Blue MX98

Umbrian

Nero MX92




406mm x 406mm (16" x 16")



<sup>\*\*</sup>Supplied with 76mm (3") mini pebble design strips and key squares

## Opus Stone

Thickness: 2.5mm Wear layer: 0.55mm Bevel: Micro



## Knight Tile Stone


Thickness: 2mm Wear layer: 0.3mm





#### 194 At a glance

# Kaleidoscope



## Heritage Collection

Thickness: 2.5mm Wear layer: 0.5mm Bevel: Micro



## Karndean LooseLay Wood

Thickness: 4.5mm Wear layer: 0.55mm

LooseLay Longboard 1500mm x 250mm (59.1" x 9.85")




1050mm x 250mm (41.3" x 9.85")



## Karndean LooseLay Stone

Thickness: 4.5mm Wear layer: 0.55mm Bevel:

500mm x 610mm (19.7" x 24")



<sup>\*</sup>Please note: as a feature of the design, these products incorporate a high colour variation between individual planks

#### Korlok Wood

Thickness: 6.5mm Wear layer: 0.55mm

1420mm x 225mm (56" x 9")



